

AY 2022-2023 Education Program Outcomes

62 3

MII!

Six

gola SS

影響

rake

Methodology

Goal Setting

Graded CEFR cando statements Building a common understanding of tightly defined learning goals for grades 1-7 using the CEFR framework.

Building a strong suite of teaching and learning resources and teacher support systems to ensure uniform and high standards in every classroom.

Pedagogical Support & Resources

Learning using Ed-Tech Tablet & WhatsApp

Making better use of Ed-Tech through classroom based learning and independent learning to help children practice what is being taught in the classroom.

Constant tracking against formative and summative measurement to assess progress and adopt course correcting measures.

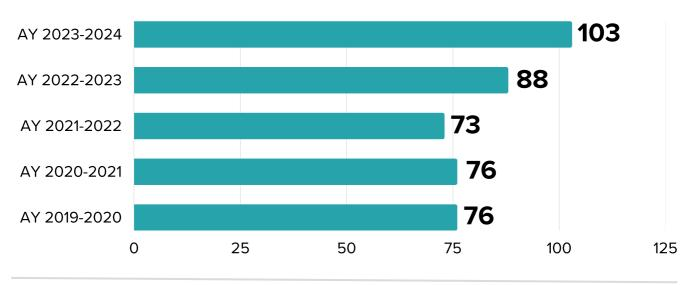
Monitoring & Evaluation

Impact Assessment

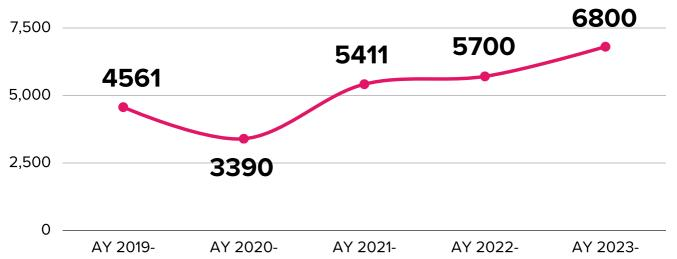
Providing a useful snapshot of how the education system is faring, indicating what is working and what needs to be improved.

Our Coverage

School Coverage across years



Student Coverage across years



2022

Coverage across Villages in Anekal

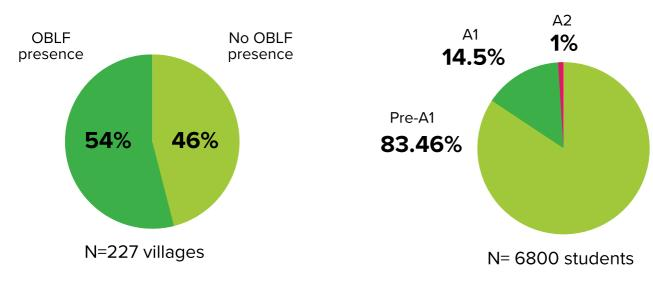
2021

2020

Study Demographics

2024

2023



Executive Summary



Our hypothesis of driving a combination of learner-centric models of curriculum, and investing deeply in teacher proficiency has been validated, with a significant upward shift in student proficiency by 16.5%.



Complementing Classroom Learning with highly contextualized learning activities using Educational Tech (Tablets/Gamified Content) drives learning acceleration. Improvement of 28.5%



Statistical analysis of assessment scores shows a clear increase in learner proficiency across language skills [Listening-Speaking-Reading-Writing] as they move up the Cambridge proficiency levels.



Multiple critical factors play a role in student learning outcomes: Teacher Proficiency, Quality of Curriculum, School Infrastructure, Teacher-Student ratio, and Regular Student Attendance.



Increasing investment in teacher capability /proficiency and Advancing Curriculum Quality continues to be critical for OBLF.

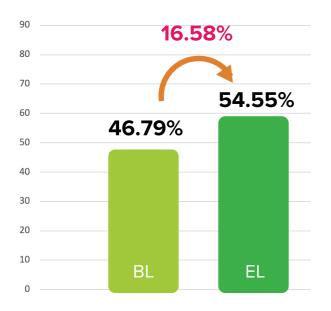
Assessment Details

Foundational Literacy comprises reading, writing and communicating in a particular language. In the Foundational Learning Study, foundational literacy has been assessed through tasks as explained below in our summative assessments.

LISTENING	 Listening and identifying phonic word sounds Listening to a story & and answering questions Listening for the preposition, adjective and/or article and identifying the correct option Listening for details and personal belongings Listening to the question and answering in complete sentences
SPEAKING	 Observing and describing the picture Naming and making inferences from pictures Using pictures to formulate sentences Looking at picture scenes, and answering questions Answering questions about personal preferences Looking at the pictures and identify differences Reading the menu & and placing orders
READING	 Reading passages and answering questions Ordering & and sequencing sentences Matching the picture to the sentence Observe the picture & and identify the details Read and circle odd words Identifying time and directions Reading timetables & and circling the correct option
WRITING	 Rearranging the letters to form the word Circling the odd word out Adding punctuations Sentence construction and rewriting words in the correct order Filling in the blanks with missing letters Word jumble – circling for words Look at the picture and write the correct corresponding word Re-writing words in the correct order

Student Proficiency

Overall Student Performance

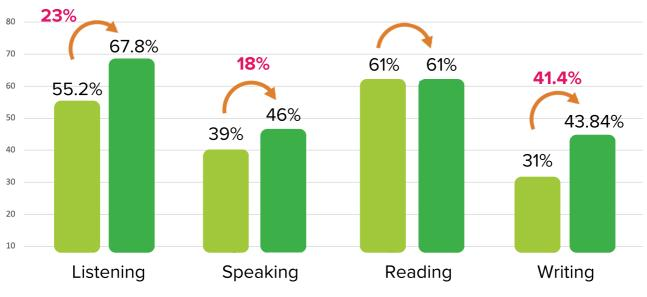


Insights & Inferences

The overall baseline score for students across levels is **47%** and the overall endline score was **55%**.

Student performance improved by **16.5%** this academic year.

Listening and speaking have significantly improved. This can be attributed to the fact that our student population comprises students predominantly at Pre-A1 and the integration of Phonics into our curriculum.



Student Performance across four core learning skills

Ability Descriptors

Can recognise familiar words and very basic phrases concerning myself, my family and immediate concrete surroundings when people speak slowly and clearly.

Can understand familiar names, words and very simple sentences, for example on notices and posters or in catalogues.

Can interact in a simple way provided the other person is prepared to repeat or rephrase things. Can ask and answer simple questions on very familiar topics.

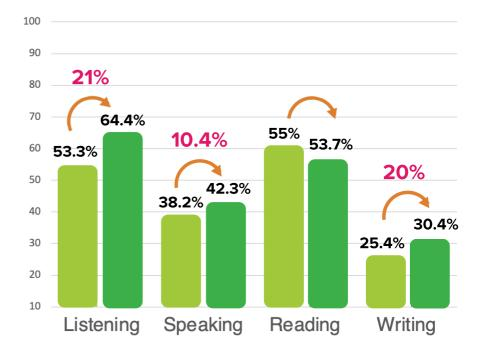
Can write short greetings and messages. I can fill in forms with personal details, for example entering my name, nationality and address on a hotel registration form.

A level wise break up of Student proficiency

$\begin{array}{c} 100 \\ 90 \\ 80 \\ 11\% \\ 70 \\ 60 \\ 48.1\% \\ 50 \\ 40 \\ 44.3\% \\ 40 \\ 30 \\ 20 \\ 10 \\ \end{array}$

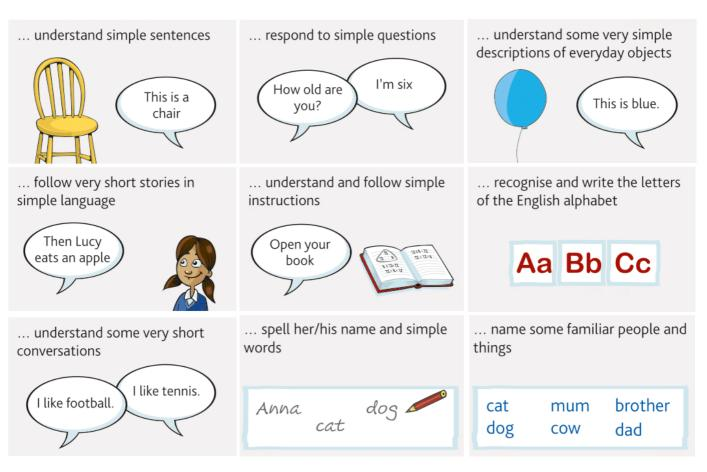
Overall Improvement

PRE-A1: SEEKERS



Skill Wise Improvement

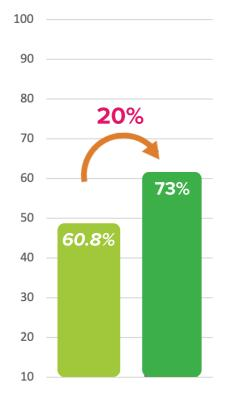
Ability Descriptors

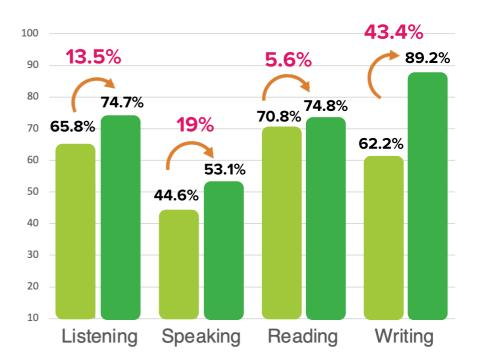


Overall Improvement

A1: FINDERS

Skill Wise Improvement





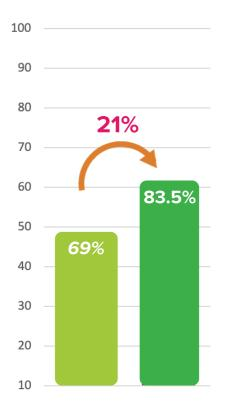
Ability Descriptors

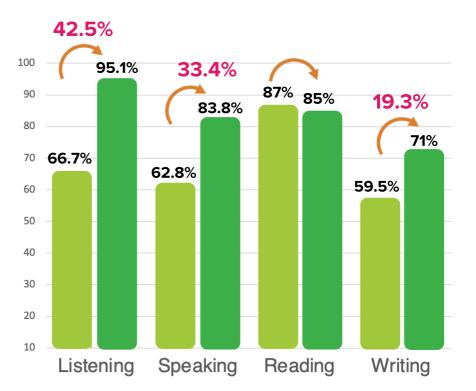


Overall Improvement

A2: DISCOVERERS

Skill Wise Improvement





Ability Descriptors

